#### TYRONE TOWNSHIP REGULAR BOARD MEETING AGENDA OCTOBER 6, 2020 – 7:00 P.M. (810) 629-8631 clerk@tyronetownship.us

This meeting will be held electronically using Zoom. The public is invited to attend; instructions to join follow this agenda.

## CALL TO ORDER – PLEDGE OF ALLEGIANCE – 7:00 P.M.

# **ROLL CALL**

## **APPROVAL OF AGENDA – OR CHANGES**

#### **APPROVAL OF CONSENT AGENDA**

Regular Board Meeting Minutes – September 15, 2020 Treasurer's Report – August 31, 2020 Clerk's Warrants and Bills – September 30, 2020

### COMMUNICATIONS

- 1. Livingston County Sheriff's Report August 31, 2020
- 2. Fire Service Report August 31, 2020

## PUBLIC REMARKS

#### **UNFINISHED BUSINESS**

#### **NEW BUSINESS**

- 1. Quote for office doors and installation.
- 2. Holiday office schedule.
- 3. Zoning Board of Appeals appointment.
- 4. Planning Commission appointments.

#### MISCELLANEOUS BUSINESS

## **PUBLIC REMARKS**

#### ADJOURNMENT

#### \*\*\*\*\*

#### Supervisor Mike Cunningham Clerk Marcie Husted

Please note: The Public Remarks section appears twice on the agenda - once after Communications and once before Adjournment. Anyone wishing to address the Township Board may do so at these times. The Tyrone Township Board of Trustees has established a policy limiting the time a person may address the Township Board at a regular or at a special meeting during the Public Remarks section of the agenda to three minutes. The Board reserves the right to place an issue under the New Business section of the agenda if additional discussion is warranted or to respond later either verbally or in writing through an appropriately appointed Township Official. - Individuals with disabilities requiring auxiliary aids or services should contact the Tyrone Township Clerk at (810) 629-8631 at least seven days prior to the meeting.

Topic: Tyrone Township Board Meeting Time: Oct 6, 2020 07:00 PM Eastern Time (US and Canada)

Join Zoom Meeting

https://us02web.zoom.us/j/87289084181?pwd=ajd6RGgyeUVFQ2IUYno0Mmw1SE0xZz09

Meeting ID: 872 8908 4181 Passcode: 849323 One tap mobile +13126266799,,87289084181#,,,,,,0#,,849323# US (Chicago) +16465588656,,87289084181#,,,,,0#,,849323# US (New York)

Dial by your location +1 312 626 6799 US (Chicago) +1 646 558 8656 US (New York) +1 301 715 8592 US (Germantown) +1 346 248 7799 US (Houston) +1 669 900 9128 US (San Jose) +1 253 215 8782 US (Tacoma)

Meeting ID: 872 8908 4181 Passcode: 849323

Find your local number: <u>https://us02web.zoom.us/u/kJ8Axgyep</u>

# **CONSENT AGENDA**

Regular Board Meeting Minutes – September 15, 2020 Treasurer's Report – August 31, 2020 Clerk's Warrants and Bills – September 30, 2020

#### TYRONE TOWNSHIP REGULAR BOARD MEETING APPROVED MINUTES – SEPTEMBER 15, 2020

## CALL TO ORDER

Supervisor Cunningham called the meeting of the Tyrone Township Board to order with the Pledge of Allegiance on September 15, 2020 at 7:00 p.m. The meeting was held electronically via Zoom.

# ROLL CALL

Present: Supervisor Mike Cunningham, Treasurer Jennifer Eden, Clerk Marcella Husted, Trustees Kurt Schulze and David Walker. Absent: Trustees Chuck Schultz and Herman Ferguson.

## APPROVAL OF AGENDA – OR CHANGES

Trustee Walker moved to approve the agenda as presented. (Treasurer Eden seconded.) The motion carried; all ayes.

## APPROVAL OF CONSENT AGENDA

Regular Board Meeting Minutes- September 1, 2020 Clerk's Warrants and Bills – September 10, 2020

Trustee Schulze moved to approve the consent agenda as presented. (Trustee Walker seconded.) The motion carried; all ayes.

## **COMMUNICATIONS**

## 1. Computer laptop order.

Trustee Walker moved to receive and place Communication #1 as presented. (Treasurer Eden seconded.) The motion carried; all ayes.

#### PUBLIC REMARKS

None.

#### **UNFINISHED BUSINESS**

None.

## NEW BUSINESS

## 1. Presentation of the township audit.

Joe Verlin of Gabridge & Co. presented the township's audit. The township received an "unmodified opinion." No motion was made.

## 2. Request to write off uncollectible fire service charge.

Trustee Walker moved to write off the one uncollectible fire service charge. (Trustee Schulze seconded.) The motion carried; all ayes.

### TYRONE TOWNSHIP REGULAR BOARD MEETING APPROVED MINUTES – SEPTEMBER 15, 2020 – PAGE 2

# 3. Zoning Board of Appeals (ZBA) appointment.

Trustee Walker moved to approve the Supervisor's appointment of Don Bunka, changing his previous appointment as a alternate to a regular member to the Zoning Board of Appeals for a three-year term beginning 9/15/2020 and ending 8/31/2023. (Trustee Schulze seconded.) The motion carried; all ayes.

# MISCELLANEOUS BUSINESS

None

PUBLIC REMARKS

None

#### **ADJOURNMENT**

Trustee Walker moved to adjourn. (Treasurer Eden seconded.) The motion carried; all ayes. The meeting adjourned at 7:23 p.m.

9/15/2020

#### TYRONE TOWNSHIP TREASURER'S REPORT

JMM         Period ending August 2020           TOWNSHIP FUNDS         Interest Ckg         INVESTMENTS ICS         Int Rate         MICHIGAN CLASS         Int Rate Monthly AVG.         FLG PEG CD matures 8/12/20           General 101         \$2,548,976.14         \$ 437,408.23         2.22%         Interest Ckg         Interest Ckg	Int rate	Fu \$ 2, \$ \$ \$	ttals Each and 986,384.37 \$56,781.85 5256,254.74 \$5,934.23 \$2,225.85
TOWNSHIP FUNDS         Interest Ckg         ICS         Rate         Monthly AVG.         matures 8/12/20           General 101         \$2,548,976.14         \$437,408.23         2.22%           Tech Fund 141         \$51,781.85         \$5,000.00         2.22%           Building & Site 145         \$248,754.74         \$7,500.00         2.22%           Parks/Recreation 208         \$5,934.23         0.40%           Liquor Control 212         \$2,225.85         0.40%           Road 245         \$6,046.98         \$284,224.80         2.22%           Revolving 246         \$147,678.36         \$97,500.00         0.40%           Right of Way 260         \$21,033.66         0.40%         \$192,312.59         1.00%           Peg 274         \$176,943.28         \$194,011.50         \$144,011.50           Lk Tyrone Grant 281         \$0.00         0.40%         \$194,011.50           Shannon Glen Rubbish 225         \$4,397.33         0.40%         \$194,011.50           Jayne Hill Rubbish Removal 226         \$17,856.62         0.40%         \$194,011.50           Shannon Glen Rubbish Removal 228         \$10,151.93         \$178,656.62         0.40%           Parkin Lane Snow 231         \$16,423.64         0.40%         \$179,55.97 <tr< td=""><td>rate</td><td>Fu \$ 2, \$ \$ \$</td><td>ind ,986,384.37 \$56,781.85 \$256,254.74 \$5,934.23</td></tr<>	rate	Fu \$ 2, \$ \$ \$	ind ,986,384.37 \$56,781.85 \$256,254.74 \$5,934.23
General 101       \$2,548,976.14       \$437,408.23       2.22%         Tech Fund 141       \$51,781.85       \$5,000.00       2.22%         Building & Site 145       \$248,754.74       \$7,500.00       2.22%         Parks/Recreation 208       \$5,934.23       0.40%         Liquor Control 212       \$2,225.85       0.40%         Road 245       \$6,046.98       \$284,224.80       2.22%         Revolving 246       \$147,678.36       \$97,500.00       0.40%         Right of Way 260       \$21,033.66       0.40%         Peg 274       \$176,943.28       \$194,011.50         Lk Tyrone Grant 281       \$0.00       0.40%         Special Assessments       30,00       0.40%         Jayne Hill Lts 218       \$2,294.09       0.40%         Walnut Shores Lts 219       \$736.53       0.40%         Shannon Glen Rubbish 225       \$4,397.33       3         Jayne Hill Rubbish Removal 226       \$17,856.62       0.40%         Apple Orchard Rubbish Removal 227       \$3,683.34       3         Silver Lake Rubbish Removal 228       \$10,151.93       9         Parkin Lane Snow 231       \$16,423.64       0.40%         Great Oaks Dr 232       \$7,935.97       0.40%	•	\$ 2, \$ \$ \$	,986,384.37 \$56,781.85 \$256,254.74 \$5,934.23
Tech Fund 141       \$51,781.85       \$5,000.00       2.22%         Building & Site 145       \$248,754.74       \$7,500.00       2.22%         Parks/Recreation 208       \$5,934.23       0.40%         Liquor Control 212       \$2,225.85       0.40%         Road 245       \$66,046.98       \$284,224.80       2.22%       \$261,789.51       1.00%         Revolving 246       \$147,678.36       \$97,500.00       0.40%       \$192,312.59       1.00%         Right of Way 260       \$21,033.66       0.40%       \$192,312.59       1.00%         Peg 274       \$176,943.28       \$194,011.50       \$194,011.50         Lk Tyrone Grant 281       \$0.00       0.40%       \$192,312.59       \$10%         Special Assessments       \$194,011.50       \$194,011.50       \$194,011.50         Jayne Hill Lts 218       \$2,294.09       0.40%       \$194,011.50         Walnut Shores Lts 219       \$736.53       0.40%       \$194,011.50         Shannon Glen Rubbish 225       \$4,397.33       \$4,397.33       \$194,011.50         Jayne Hill Rubbish Removal 226       \$17,856.62       0.40%       \$4,04%         Apple Orchard Rubbish Removal 227       \$3,683.34       \$194,0151.93       \$16,423.64       0.40%	0.25%	\$ \$	\$56,781.85 256,254.74 \$5,934.23
Building & Site 145       \$248,754.74       \$7,500.00       2.22%         Parks/Recreation 208       \$5,934.23       0.40%         Liquor Control 212       \$2,225.85       0.40%         Road 245       \$6,046.98       \$284,224.80       2.22%       \$261,789.51       1.00%         Revolving 246       \$147,678.36       \$97,500.00       0.40%       \$192,312.59       1.00%         Right of Way 260       \$21,033.66       0.40%       \$192,312.59       1.00%         Peg 274       \$176,943.28       \$194,011.50         Lk Tyrone Grant 281       \$0.00       0.40%       \$194,011.50         Special Assessments       \$194,011.50       \$194,011.50       \$194,011.50         Jayne Hill Lts 218       \$2,294.09       0.40%       \$194,011.50         Walnut Shores Lts 219       \$736.53       0.40%       \$194,011.50         Shannon Glen Rubbish 225       \$4,397.33       \$4,397.33       \$4,397.33       \$4,397.33         Jayne Hill Rubbish Removal 226       \$17,856.62       0.40%       \$4,50%       \$4,50%         Apple Orchard Rubbish Removal 228       \$10,151.93       \$4,397.33       \$4,397.33       \$4,397.33         Jayne Hill Rubolish Removal 228       \$10,151.93       \$4,397.33       \$4,397.33	0.25%	\$ \$	\$256,254.74 \$5,934.23
Parks/Recreation 208       \$5,934.23       0.40%         Liquor Control 212       \$2,225.85       0.40%         Road 245       \$6,046.98       \$284,224.80       2.22%       \$261,789.51       1.00%         Revolving 246       \$147,678.36       \$97,500.00       0.40%       \$192,312.59       1.00%         Right of Way 260       \$21,033.66       0.40%       \$192,312.59       1.00%         Peg 274       \$176,943.28       \$194,011.50         Lk Tyrone Grant 281       \$0.00       0.40%       \$194,011.50         Special Assessments       \$194,011.50       \$194,011.50         Jayne Hill Lts 218       \$2,294.09       0.40%         Walnut Shores Lts 219       \$736.53       0.40%         Shannon Glen Rubbish 225       \$4,397.33       \$4,397.33         Jayne Hill Rubbish Removal 226       \$17,856.62       0.40%         Apple Orchard Rubbish Removal 228       \$10,151.93       \$4,397.33         Parkin Lane Snow 231       \$16,423.64       0.40%         Great Oaks Dr 232       \$7,935.97       0.40%         Laural Springs Rubbish removal 233       \$5,355.00	0.25%	\$ \$	\$5,934.23
Liquor Control 212       \$2,225.85       0.40%         Road 245       \$6,046.98       \$284,224.80       2.22%       \$261,789.51       1.00%         Revolving 246       \$147,678.36       \$97,500.00       0.40%       \$192,312.59       1.00%         Right of Way 260       \$21,033.66       0.40%       \$192,312.59       1.00%         Peg 274       \$176,943.28       \$194,011.50         Lk Tyrone Grant 281       \$0.00       0.40%       \$194,011.50         Special Assessments       \$194,011.50       \$194,011.50         Jayne Hill Lts 218       \$2,294.09       0.40%         Walnut Shores Lts 219       \$736.53       0.40%         Shannon Glen Rubbish 225       \$4,397.33       \$4,397.33         Jayne Hill Rubbish Removal 226       \$17,856.62       0.40%         Apple Orchard Rubbish Removal 227       \$3,683.34       \$10,151.93         Parkin Lane Snow 231       \$16,423.64       0.40%         Great Oaks Dr 232       \$7,935.97       0.40%         Laural Springs Rubbish removal 233       \$5,355.00	0.25%	\$	
Road 245       \$6,046.98 \$       284,224.80       2.22%       \$261,789.51       1.00%         Revolving 246       \$147,678.36 \$       97,500.00       0.40%       \$192,312.59       1.00%         Right of Way 260       \$21,033.66       0.40%       \$192,312.59       1.00%         Peg 274       \$176,943.28       \$194,011.50         Lk Tyrone Grant 281       \$0.00       0.40%       \$194,011.50         Special Assessments        \$194,011.50       \$194,011.50         Jayne Hill Lts 218       \$2,294.09       0.40%       \$192,010         Walnut Shores Lts 219       \$736.53       0.40%       \$194,011.50         Shannon Glen Rubbish 225       \$4,397.33       \$4,397.33       \$194,011.50         Jayne Hill Rubbish Removal 226       \$17,856.62       0.40%       \$192,010         Apple Orchard Rubbish Removal 227       \$3,683.34       \$10,151.93       \$10,151.93         Parkin Lane Snow 231       \$16,423.64       0.40%       \$10,40%         Great Oaks Dr 232       \$7,935.97       0.40%       \$10,40%         Laural Springs Rubbish removal 233       \$5,355.00       \$10,40%	0.25%	\$	\$2,225.85
Revolving 246       \$147,678.36       \$97,500.00       0.40%       \$192,312.59       1.00%         Right of Way 260       \$21,033.66       0.40%       \$192,312.59       1.00%         Peg 274       \$176,943.28       \$194,011.50         Lk Tyrone Grant 281       \$0.00       0.40%       \$194,011.50         Special Assessments	0.25%	\$	
Right of Way 260       \$21,033.66       0.40%         Peg 274       \$176,943.28       \$ 194,011.50         Lk Tyrone Grant 281       \$0.00       0.40%         Special Assessments	0.25%	•	552,061.29
Peg 274       \$176,943.28       \$ 194,011.50         Lk Tyrone Grant 281       \$0.00       0.40%         Special Assessments	0.25%		437,490.95
Lk Tyrone Grant 281       \$0.00       0.40%         Special Assessments       Jayne Hill Lts 218       \$2,294.09       0.40%         Walnut Shores Lts 219       \$736.53       0.40%         Shannon Glen Rubbish 225       \$4,397.33       0.40%         Jayne Hill Rubbish Removal 226       \$17,856.62       0.40%         Apple Orchard Rubbish Removal 227       \$3,683.34       0.40%         Silver Lake Rubbish Removal 228       \$10,151.93       0.40%         Parkin Lane Snow 231       \$16,423.64       0.40%         Great Oaks Dr 232       \$7,935.97       0.40%         Laural Springs Rubbish removal 233       \$5,355.00       0.40%	0.25%	. \$	\$21,033.66
Special Assessments           Jayne Hill Lts 218         \$2,294.09         0.40%           Walnut Shores Lts 219         \$736.53         0.40%           Shannon Glen Rubbish 225         \$4,397.33         0.40%           Jayne Hill Rubbish Removal 226         \$17,856.62         0.40%           Apple Orchard Rubbish Removal 227         \$3,683.34         0.40%           Silver Lake Rubbish Removal 228         \$10,151.93         0.40%           Parkin Lane Snow 231         \$16,423.64         0.40%           Great Oaks Dr 232         \$7,935.97         0.40%           Laural Springs Rubbish removal 233         \$5,355.00         0.40%			370,954.78
Special Assessments           Jayne Hill Lts 218         \$2,294.09         0.40%           Walnut Shores Lts 219         \$736.53         0.40%           Shannon Glen Rubbish 225         \$4,397.33         0.40%           Jayne Hill Rubbish Removal 226         \$17,856.62         0.40%           Apple Orchard Rubbish Removal 227         \$3,683.34         0.40%           Silver Lake Rubbish Removal 228         \$10,151.93         0.40%           Parkin Lane Snow 231         \$16,423.64         0.40%           Great Oaks Dr 232         \$7,935.97         0.40%           Laural Springs Rubbish removal 233         \$5,355.00         0.40%			\$0.00
Jayne Hill Lts         218         \$2,294.09         0.40%           Walnut Shores Lts         219         \$736.53         0.40%           Shannon Glen Rubbish 225         \$4,397.33         0.40%           Jayne Hill Rubbish Removal 226         \$17,856.62         0.40%           Apple Orchard Rubbish Removal 227         \$3,683.34         0.40%           Silver Lake Rubbish Removal 228         \$10,151.93         0.40%           Parkin Lane Snow 231         \$16,423.64         0.40%           Great Oaks Dr 232         \$7,935.97         0.40%           Laural Springs Rubbish removal 233         \$5,355.00         0.40%			• • • • •
Walnut Shores Lts 219         \$736.53         0.40%           Shannon Glen Rubbish 225         \$4,397.33			\$2,294.09
Shannon Glen Rubbish 225       \$4,397.33         Jayne Hill Rubbish Removal 226       \$17,856.62       0.40%         Apple Orchard Rubbish Removal 227       \$3,683.34         Silver Lake Rubbish Removal 228       \$10,151.93         Parkin Lane Snow 231       \$16,423.64       0.40%         Great Oaks Dr 232       \$7,935.97       0.40%         Laural Springs Rubbish removal 233       \$5,355.00       \$5,355.00			\$736.53
Jayne Hill Rubbish Removal 226       \$17,856.62       0.40%         Apple Orchard Rubbish Removal 227       \$3,683.34         Silver Lake Rubbish Removal 228       \$10,151.93         Parkin Lane Snow 231       \$16,423.64       0.40%         Great Oaks Dr 232       \$7,935.97       0.40%         Laural Springs Rubbish removal 223       \$5,355.00       \$5,355.00			\$4,397.33
Apple Orchard Rubbish Removal 227         \$3,683.34           Silver Lake Rubbish Removal 228         \$10,151.93           Parkin Lane Snow 231         \$16,423.64         0.40%           Great Oaks Dr 232         \$7,935.97         0.40%           Laural Springs Rubbish removal 233         \$5,355.00         \$5,355.00			
Silver Lake Rubbish Removal 228       \$10,151.93         Parkin Lane Snow 231       \$16,423.64       0.40%         Great Oaks Dr 232       \$7,935.97       0.40%         Laural Springs Rubbish removal 233       \$5,355.00       55,355.00			\$17,856.62
Parkin Lane Snow 231         \$16,423.64         0.40%           Great Oaks Dr 232         \$7,935.97         0.40%           Laural Springs Rubbish removal 233         \$5,355.00         \$5,355.00			\$3,683.34
Great Oaks Dr 232         \$7,935.97         0.40%           Laural Springs Rubbish removal 233         \$5,355.00         \$5,355.00			\$10,151.93
Laural Springs Rubbish removal 233 \$5,355.00			\$16,423.64
			\$7,935.97
			\$5,355.00
Account Totals \$3,278,209.54 \$ 831,633.03 \$454,102.10 \$ 194,011.50		\$ 4,	,757,956.17
Health Flex Spending 101 The State Bank		Health F	lex Total
FSA Account (\$10K Loan to Open) \$ 8,800.31 0.00%		\$	8,800.31
		\$	8,800.31
		•	-,
Public Safety- 205		Public Sa	fety Total
Public Safety 205 - State Bank checking \$ 411,533.81 0.40%			411,533.81
Public Safety 205- State Bank Savings \$ 6,402.53		\$	6,402.53
Public Safety 205 - Level One Bank \$ 204,870.77 0.40%		•	204,870.77
•			
Public Safety ICS- 205 State Bank\$ 773,228.962.22%			773,228.96
		\$1,	,396,036.07
TYRONE TOWNSHIP SEWER 2003- 392 Flagstar			wer 03 Total
Debt Service 392 Flagstar Bank \$ 516,692.32 0.6%			516,692.32
Flagstar CDARS 2003 (matures 10/22/2020)(6527) \$ 539,209.18 1.50%			539,209.18
Flagstar CD 2003 (matures 9/28/2020)(3879) \$ 1,000,000.00 0.50%		\$1,	,000,000.00
Flagstar CDARS 2003 Fund Martures 9/17/20)(8597) \$ 468,129.45 2.00%		\$	468,129.45
		\$2,	,524,030.95
Road Improvements- Flagstar		Road Improv	vement Tota
Parkin Lane Rd 2010 (396) \$ 7,982.40 0.70%		\$	7,982.40
Lake Shannon 2018 (399) \$ 271,395.80 0.70%		\$	271,395.80
Laurel springs (400) \$ 36,774.50 0.70%		\$	36,774.50
Irish Hills (401) \$ 138,018.79		\$	138,018.79
CIBC- Parkin Lane CD(matures 11/9/20) \$ 127,601.95 0.20%			127,601.95
			581,773.44
		·	. ,
SEWER O&M CHECKING ACCT- 590 Flagstar		Sewer O	&M Total
Sewer Operation and Maintenance CK (5710) \$ 240,736.98 0.70%			240,736.98
Sewer Operation and Maintenance SV (4865) \$ 82,593.13 1.39%		\$	82,593.13
			162,426.04
			140,437.10
O&M CDARS (matures 8/12/2021)(4312) \$ 140,437.10 1.65%			146,005.62
Own CDARS (matures 8/12/2021)(4312)         \$ 140,437.10         1.65%           O&M CDARS (matures 2/9/2021)(4710)         \$ 146,005.62         2.50%		Ф	772,198.87
		Truct 8 Ac	ency Total
O&M CDARS (matures 2/9/2021)(4710) \$ 146,005.62 2.50%		s	
O&M CDARS (matures 2/9/2021)(4710) \$ 146,005.62 2.50% TRUST & AGENCY- 701 Chase		JU U	1,513.23
O&M CDARS (matures 2/9/2021)(4710)       \$ 146,005.62       2.50%         TRUST & AGENCY- 701       Chase         Township Trust and Agency 701 Savings       \$ 1,513.23       0.18%			
O&M CDARS (matures 2/9/2021)(4710) \$ 146,005.62 2.50% TRUST & AGENCY- 701 Chase		\$	7,509.93
O&M CDARS (matures 2/9/2021)(4710)       \$ 146,005.62       2.50%         TRUST & AGENCY- 701       Chase         Township Trust and Agency 701 Savings       \$ 1,513.23       0.18%			
O&M CDARS (matures 2/9/2021)(4710)       \$ 146,005.62       2.50%         TRUST & AGENCY- 701       Chase         Township Trust and Agency 701 Savings       \$ 1,513.23       0.18%		\$	7,509.93

Total Township Monies \$ 10,049,818.97

#### DB: Tyrone

#### CHECK REGISTER FOR TYRONE TOWNSHIP CHECK DATE FROM 09/11/2020 - 09/30/2020

Check Date Bank Check Vendor Name Description Amount Bank 001 STATE BANK COMMON ACCOUNT 001 22479 ACCIDENT FUND COMPANY OF WORKERS COMP QUARTERLY PAYMENT 391.75 09/17/2020 22480 09/17/2020 001 FENTON REGIONAL CHAMBER OF COMMERCE ANNUAL MEMBERSHIP 93.00 09/17/2020 001 22481 ROSATI, SCHULTZ, JOPPICH&AMTSBUECHLER LEGAL SERVICES - JULY 20 154.00 09/17/2020 001 22482 LIVINGSTON COUNTY GIS GIS SERVICE FEE 258.00 22483 16,680.00 09/17/2020 001 MACKLIN MECHANICAL COMPANY HVAC SYSTEM (2ND PAYMENT) A/C UNIT (2ND PAYMENT) 3,185.00 19,865.00 1,234.96 V 09/17/2020 001 22484 PSI PRINTING SYSTEMS INC ELECTION MATERIAL 09/17/2020 001 22485 STAPLES ADVANTAGE OFFICE SUPPLIES 345.31 CHARTER COMMUNICATIONS 09/23/2020 001 22486 114.98 TWP INTERNET SERVICE 9.11.20 TO 10.10.20 09/23/2020 001 22487 FENTON LOCK & SAFE, INC. INSTALL BUZZERS ON DOOR 990.00 09/23/2020 001 22488 GRIFFIN PEST SOLUTIONS, INC PEST CONTROL 51.00 22489 09/23/2020 001 ROSATI, SCHULTZ, JOPPICH&AMTSBUECHLER LEGAL SERVICES 70.00 09/23/2020 001 22490 LIVINGSTON COUNTY DRAIN COMM. AT LARGE DRAIN LIV #3 105.03 09/23/2020 001 22491 PST PRINTING SYSTEMS INC. ELECTION MATERIAL 1,234,96 ELECTION MATERIALS (89.23)ELECTION MATERIALS (394.00)(90.11)ELECTION MATERIALS ELECTION MATERIALS (390.25)271.37 09/29/2020 001 22492 BLUE CROSS BLUE SHIELD OF MICHIGAN HEALTH INSURANCE OCTOBER 2020 6,403.06 001 22493 09/29/2020 CHASE CARD SERVICE CREDIT CARD PURCHASES 394.49 09/29/2020 001 22494 CONSUMERS ENERGY TWP HALL ELECTRIC 8.25.20-9.23.20 363.92 09/29/2020 001 22495 ELECTION COMPUTERS 2,201.00 I.T. RIGHT, INC. 09/29/2020 001 22496 LIVINGSTON COUNTY ROAD COMMISS LINDEN RD HOGAN TO BENNETT 82,351.14 LINDEN RD NORTH OF DEAN 58,648.30 BENNETT LK RD WHITE LAKE TO COUNTY LINE 15,312.00 WHITE LK RD OLD US 23 TO CARMER 85,280.72 241,592.16 09/29/2020 001 22497 VOYA INSTITUTIONAL TRUST COMPANY EMPLOYEE CONTRIBUTIONS 1,235.00 09/29/2020 001 22498 WASTE MANAGEMENT TWP TRASH SERVICE 10.01.20-12.31.20 144.33 001 TOTALS: Total of 20 Checks: 276,278.36 Less 1 Void Checks: 1,234.96 275,043.40 Total of 19 Disbursements: Bank 022 STATE BANK - PUBLIC SAFETY checking 09/17/2020 022 1209 CITY OF FENTON FIRE DEPARTMENT 9 FIRE RUNS AUGUST 2020 12,897.00 09/23/2020 022 1210 HARTLAND AREA FIRE DEPARTMENT 10 FIRE RUNS 8.16.20 - 8.31.20 14,330.00 022 TOTALS: Total of 2 Checks: 27,227.00 Less 0 Void Checks: 0.00 Total of 2 Disbursements: 27,227.00

Page: 1/3

09/30/2020 11:47 AM User: MHUSTED DB: Tyrone

# CHECK REGISTER FOR TYRONE TOWNSHIP

#### CHECK DATE FROM 09/11/2020 - 09/30/2020

Page: 2/3

Check Date	Bank	Check	Vendor Name	Description	Amount
Bank 102 SEV	WER O&M C	HECKING 590			
09/17/2020	102	423	LIVINGSTON COUNTY DRAIN COMM.	SEWER 0&M 7.30.20 - 8.27.20	61,119.47
102 TOTALS:				-	
Total of 1 Che Less 0 Void Ch					61,119.47 0.00
Total of 1 Dis	bursements	:		-	61,119.47
Bank 108 TAX	X FUND FL	AGSTAR			
)9/17/2020	108	2812	TYRONE TOWNSHIP	REPAYMENT OF NSF FUND FROM TAX TO GF	45.00
				REPAYMENT OF NSF FUND FROM TAX TO GF	45.00
	100	0.01.2			
)9/23/2020 )9/23/2020	108 108	2813 2814	CORELOGIC CENTRALIZED REFUNDS CORELOGIC CENTRALIZED REFUNDS	2020 Sum Tax Refund 4704-02-200-013 2020 Sum Tax Refund 4704-02-201-066	769.82 712.24
9/23/2020	108	2815	CORELOGIC CENTRALIZED REFUNDS CORELOGIC CENTRALIZED REFUNDS	2020 Sum Tax Refund 4704-02-201-000 2020 Sum Tax Refund 4704-03-201-031	1,428.26
9/23/2020	108	2816	CORELOGIC CENTRALIZED REFUNDS	2020 Sum Tax Refund 4704-03-202-145	1,462.94
9/23/2020	108	2817	CORELOGIC CENTRALIZED REFUNDS	2020 Sum Tax Refund 4704-05-202 145 2020 Sum Tax Refund 4704-04-101-077	770.87
9/23/2020	108	2818	CORELOGIC CENTRALIZED REFUNDS	2020 Sum Tax Refund 4704-05-201-070	809.87
9/23/2020	108	2819	CORELOGIC CENTRALIZED REFUNDS	2020 Sum Tax Refund 4704-08-401-009	586.02
9/23/2020	108	2820	CORELOGIC CENTRALIZED REFUNDS	2020 Sum Tax Refund 4704-09-402-017	108.49
9/23/2020	108	2821	CORELOGIC CENTRALIZED REFUNDS	2020 Sum Tax Refund 4704-09-402-111	3,583.21
9/23/2020	108	2822	CORELOGIC CENTRALIZED REFUNDS	2020 Sum Tax Refund 4704-13-101-016	1,007.82
9/23/2020	108	2823	CORELOGIC CENTRALIZED REFUNDS	2020 Sum Tax Refund 4704-14-100-017	990.86
9/23/2020	108	2824	CORELOGIC CENTRALIZED REFUNDS	2020 Sum Tax Refund 4704-14-200-032	1,441.01
9/23/2020	108	2825	CORELOGIC CENTRALIZED REFUNDS	2020 Sum Tax Refund 4704-14-400-004	1,614.67
9/23/2020	108	2826	CORELOGIC CENTRALIZED REFUNDS	2020 Sum Tax Refund 4704-15-201-016	2,372.06
9/23/2020	108	2827	CORELOGIC CENTRALIZED REFUNDS	2020 Sum Tax Refund 4704-16-400-005	556.53
9/23/2020	108	2828	CORELOGIC CENTRALIZED REFUNDS	2020 Sum Tax Refund 4704-21-300-005	85.19
9/23/2020	108	2829	CORELOGIC CENTRALIZED REFUNDS	2020 Sum Tax Refund 4704-27-200-006	1,595.22
9/23/2020	108	2830	CORELOGIC CENTRALIZED REFUNDS	2020 Sum Tax Refund 4704-28-100-009	739.27
9/23/2020	108	2831	CORELOGIC CENTRALIZED REFUNDS	2020 Sum Tax Refund 4704-29-201-035	1,389.10
9/23/2020	108	2832	CORELOGIC CENTRALIZED REFUNDS	2020 Sum Tax Refund 4704-30-102-018	2,091.63
9/23/2020	108	2833	CORELOGIC CENTRALIZED REFUNDS	2020 Sum Tax Refund 4704-30-203-001	1,329.79
9/23/2020	108	2834	CORELOGIC CENTRALIZED REFUNDS	2020 Sum Tax Refund 4704-30-403-010	3,378.95
9/23/2020 9/23/2020	108 108	2835 2836	CORELOGIC CENTRALIZED REFUNDS CORELOGIC CENTRALIZED REFUNDS	2020 Sum Tax Refund 4704-36-300-008 2020 Sum Tax Refund 4704-36-300-030	746.56 102.36
9/23/2020	108	2836	CORELOGIC CENTRALIZED REFUNDS CORELOGIC TAX SERVICE	2020 Sum Tax Refund 4704-36-300-030 2020 Sum Tax Refund 4704-05-203-070	1,986.27
9/23/2020	108	2838	FENTON SCHOOLS	SUMMER TAX DISB 9.01.20 TO 9.15.20	408,787.55
9/23/2020	108	2839	GISD	SUMMER TAX DISB 9.01.20 TO 9.15.20	227,233.29
				SUMMER TAX DISB 9.01.20 TO 9.15.20 IFT	16.27
					227,249.56
9/23/2020	108	2840	HARTLAND CONSOLIDATED SCHOOLS	SUMMER TAX DISB 9.01.20 TO 9.15.20	219,622.19
9/23/2020	108	2841	LERETA	2020 Sum Tax Refund 4704-03-200-025	2,956.67
9/23/2020	108	2842	LERETA	2020 Sum Tax Refund 4704-09-402-120	802.90
9/23/2020	108	2843	LESA	SUMMER TAX DISB 9.01.20 TO 9.15.20	220,298.61
9/23/2020	108	2844	LINDEN COMMUNITY SCHOOLS	SUMMER TAX DISB 9.01.20 TO 9.15.20	284,695.42
				SUMMER TAX DISB 9.01.20 TO 9.15.20 IFT	176.21
				-	284,871.63

09/30/2020 11:47 AM User: MHUSTED

DB: Tyrone

#### CHECK REGISTER FOR TYRONE TOWNSHIP CHECK DATE FROM 09/11/2020 - 09/30/2020

4,820,977.64

\_\_\_\_

Check Date	Bank	Check	Vendor Name	Description	Amount
09/23/2020	108	2845	LIVINGSTON COUNTY TREASURER	SUMMER TAX DISB 9.01.20 TO 9.15.20 SUMMER TAX DISB 9.01.20 TO 9.15.20 IFT	3,057,830.39
				SUMMER TAX DISE 9.01.20 TO 9.15.20 IFT	260.31 3,058,090.70
09/23/2020	108	2846	STATE OF MICHIGAN	SUMMER TAX DISB 9.01.20 TO 9.15.20 SUMMER TAX DISB 9.01.20 TO 9.15.20 IFT	495.30 132.54
				•••••••••••••••••••••••••••••••••••••••	627.84
09/23/2020	108	2847	MURPHY KEVIN	2020 Sum Tax Refund 4704-10-302-026	44.21
9/23/2020	108 108	2848 2849	SHANAHAN MICHAEL R & JANIS L	2020 Sum Tax Refund 4704-09-204-074 SUMMER TAX DISB 9.01.20 TO 9.15.20 IFT	9.00 5.84
09/23/2020 09/23/2020	108	2849	TYRONE TOWNSHIP STATE OF MICHIGAN	SUMMER TAX DISB 9.01.20 TO 9.15.20 IFT SUMMER TAX DISB 9.01.20 TO 9.15.20	495.30
09/23/2020	108	2851	STATE OF MICHIGAN	SUMMER TAX DISB 9.01.20 TO 9.15.20 IFT	132.54
108 TOTALS:					
otal of 40 Ch					4,455,743.55
Less 1 Void Ch Fotal of 39 Di					627.84 4,455,115.71
					4,455,115./1
Bank 203 TRU	JST & AGE	NCY 701 CKG			
09/17/2020	203	1850	LIVINGSTON COUNTY TREASURER	SPECIFIC MOBILE HOME TAX & SET AUGUST 20	2,060.00
09/17/2020	203	1851	TYRONE TOWNSHIP	SPECIFIC MOBILE HOME TAX	412.06
203 TOTALS:					
Iotal of 2 Che Less 0 Void Ch					2,472.06 0.00
Total of 2 Dis	bursements	:			2,472.06
REPORT TOTA					
Total of 65 Ch	ecks:				4,822,840.44

Total of 63 Disbursements:

# **COMMUNICATION #1**

Livingston County Sheriff's Report - August 31, 2020

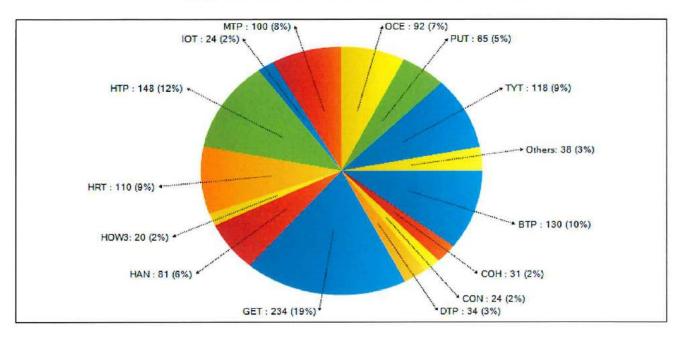
# LIVINGSTON COUNTY SHERIFF'S OFFICE TYRONE TOWNSHIP AUGUST 2020

Nature	# Events
911 HANG UP	1
ALARM	1 2
ANIMAL COMPLAINT	4
AREA CHECK	3
ASSAULT REPORT ONLY	1
ASSIST EMS	4
ASSIST FIRE DEPARTMENT	1
ASSIST OTHER AGENCY	6
ATV COMPLAINT	ů 1
CITIZEN ASSIST	9
CIVIL COMPLAINT	3
DISTURBANCE/TROUBLE	3
DOMESTIC PHYSICAL IN PROGRESS	1
DOMESTIC VERBAL	7
FRAUD	5
HAZARÐ	1
HIT AND RUN ACCIDENT	3
INTIMIDATION THREATS HARASSMEN	4
JUVENILE COMPLAINT	1
LARCENY	3
LOUD PARTY	1
MESSAGE DELIVERY	1
MOTORIST ASSIST	3
NOISE COMPLAINTS	2
PDA	7
PERSONAL INJURY ACCIDENT	6
PIREF (REFUSE EMS)	1
SHOTS FIRED	1
SUICIDAL SUBJECT	2
SUSPICIOUS PERSON	1
SUSPICIOUS SITUATION	8
SUSPICIOUS VEHICLE	3
TRAFFIC STOP	1
TRESSPASSING, LOITERING	2
UNCONSCIOUS/FAINTING	1
UNKNOWN MEDICAL PROBLEM	1
VEH UDAA REPORT	2
WELFARE CHECK	10

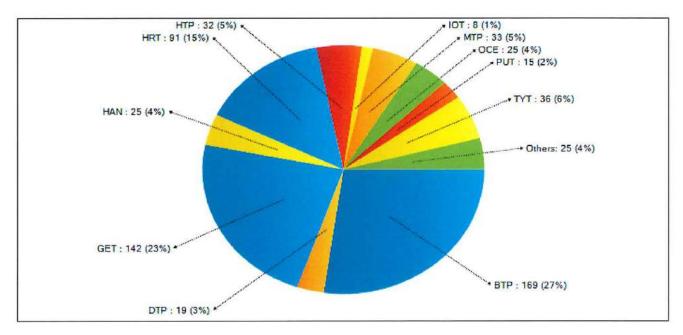
TOTAL:

116

# LIVINGSTON COUNTY SHERIFF'S OFFICE AUGUST 2020 CALLS FOR SERVICE



MICHIGAN STATE POLICE AUGUST 2020 CALLS FOR SERVICE



# TYRONE TOWNSHIP

MONTH	CALLS FOR SERVICE	TICKETS WRITTEN	<u>ARRESTS</u>
JANUARY	121	13	3
FEBRUARY	118	17	4
MARCH	116	9	1
APRIL	98	2	1
MAY	99	10	5
JUNE	112	13	4
JULY	146	10	4
AUGUST	116	21	0
SEPTEMBER			
OCTOBER			
NOVEMBER			
DECEMBER			
YTD TOTALS:	926	95	22

BRIGHT	ON	соност	FAH	CONW	AY	DEERF	IELD	GENO	A	HANI	Ŋ	HARTL	AND
<u>CALLS FOR SE</u>	RVICE	CALLS FOR S	ERVICE	CALLS FOR	<u>SERVICE</u>	CALLS FOR	<u>SERVICE</u>	CALLS FOR S	<u>ERVICE</u>	CALLS FOR	SERVICE	CALLS FOR S	ERVICE
JANUARY	108	JANUARY	20	JANUARY	28	JANUARY	29	JANUARY	215	JANUARY	61	JANUARY	118
FEBRUARY	124	FEBRUARY	20	FEBRUARY	25	FEBRUARY	30	FEBRUARY	217	FEBRUARY	83	FEBRUARY	109
MARCH	81	MARCH	23	MARCH	21	MARCH	25	MARCH	208	MARCH	46	MARCH	85
APRIL	78	APRIL	16	APRIL	21	APRIL	28	APRIL	185	APRIL	40	APRIL	69
MAY	110	MAY	29	MAY	29	MAY	38	MAY	214	MAY	63	MAY	90
JUNE	128	JUNE	33	JUNE	22	JUNE	33	JUNE	270	JUNE	70	JUNE	133
JULY	140	JULY	36	JULY	24	JULY	38	JULY	239	JULY	76	JULY	136
AUGUST	130	AUGUST	31	AUGUST	24	AUGUST	34	AUGUST	230	AUGUST	79	AUGUST	108
SEPTEMBER	0	SEPTEMBER	0	SEPTEMBER	0	SEPTEMBER	0	SEPTEMBER	0	SEPTEMBER	0	SEPTEMBER	0
OCTOBER	0	OCTOBER	0	OCTOBER.	0	OCTOBER	0	OCTOBER	0	OCTOBER	0	OCTOBER	0
NOVEMBER	0	NOVEMBER	0	NOVEMBER	0	NOVEMBER	0	NOVEMBER	0	NOVEMBER	0	NOVEMBER	0
DECEMBER	0	DECEMBER	0	DECEMBER	0	DECEMBER	0	DECEMBER	0	DECEMBER	0	DECEMBER	0
YTD TOTAL:	899		208		194		255		1778		518		848
TICKETS WR	<u>ITTEN</u>	TICKETS WR	ITTEN	TICKETS W	RITTEN	TICKETS W	RITTEN	TICKETS WI	<u>utten</u>	<u>TICKETS W</u>	<u>ritten</u>	TICKETS WI	RITTEN
JANUARY	53	JANUARY	8	JANUARY	4	JANUARY	4	JANUARY	59	JANUARY	15	JANUARY	42
FEBRUARY	36	FEBRUARY	2	FEBRUARY	2	FEBRUAR Y	4	FEBRUARY	83	FEBRUARY	80	FEBRUARY	26
MARCH	14	MARCH	2	MARCH	1	MARCH	3	MARCH	45	MARCH	18	MARCH	14
APRIL	4	APRIL	0	APRIL	0	APRIL	0	APRIL	18	APRIL	1	APRIL	2
МАҮ	69	MAY	L	MAY	6	MAY	3	MAY	87	MAY	11	MAY	34
JUNE	37	JUNE	2	JUNE	0	JUNE	3	JUNE	51	JUNE	18	JUNE	47
JULY	14	JULY	2	JULY	2	JULY	I	JULY	57	JULY	5	JULY	23
AUGUST	53	AUGUST	2	AUGUST	1	AUGUST	3	AUGUST	62	AUGUST	24	AUGUST	15
SEPTEMBER	0	SEPTEMBER	0	SEPTEMBER	0	SEPTEMBER	0	SEPTEMBER	0	SEPTEMBER.	0	SEPTEMBER	0
OCTOBER	0	OCTOBER	0	OCTOBER	0	OCTOBER	0	OCTOBER	0	OCTOBER	0	OCTOBER	0
NOVEMBER	0	NOVEMBER	0	NOVEMBER	Ó	NOVEMBER	0	NOVEMBER	0	NOVEMBER	0	NOVEMBER	0
DECEMBER	0	DECEMBER	0	DECEMBER	0	DECEMBER	0	DECEMBER	0	DECEMBER	0	DECEMBER	0
YTD TOTAL:	280		19		16		21		462		1 <b>72</b>		203
ARREST	<u>s</u>	ARREST	s	ARRES	<u>STS</u>	ARRES	<u>STS</u>	ARREST	<u>rs</u>	ARRES	TS	ARRES	IS
JANUARY	5	JANUARY	2	JANUARY	2	JANUARY	0	JANUARY	9	JANUARY	5	JANUARY	0
FEBRUARY	3	FEBRUARY	0	FEBRUARY	3	FEBRUARY	0	FEBRUARY	12	FEBRUARY	0	FEBRUARY	5
MARCH	1	MARCH	0	MARCH	0	MARCH	1	MARCH	7	MARCH	2	MARCH	2
APRIL	1	APRIL	0	APRIL	1	APRIL	Ø	APRIL	6	APRIL	1	APRIL	1
MAY	7	ΜΑΥ	1	ΜΑΥ	0	MAY	3	MAY	8	MAY	2	ΜΑΥ	i
JUNE	3	JUNE	0	JUNE	0	JUNE	1	JUNE	3	JUNE	4	JUNE	5
JULY	3	JULY	0	JULY	0	JULY	1	JULY	5	JULY	3	JULY	1
AUGUST	3	AUGUST	ŧ	AUGUST	1	AUGUST	0	AUGUST	11	AUGUST	6	AUGUST	0
SEPTEMBER	0	SEPTEMBER	0	SEPTEMBER	0	SEPTEMBER	0	SEPTEMBER	0	SEPTEMBER	0	SEPTEMBER	0
OCTOBER	٥	OCTOBER	0	OCTOBER	0	OCTOBER	0	OCTOBER	0	OCTOBER	0	OCTOBER	0
NOVEMBER	0	NOVEMBER	0	NOVEMBER	0	NOVEMBER	0	NOVEMBER	0	NOVEMBER	0	NOVEMBER	0
DECEMBER	Q	DECEMBER	0	DECEMBER	0	DECEMBER	0	DECEMBER	0	DECEMBER	0	DECEMBER	0
YTD TOTAL:	<b>2</b> 6		4		7		6		61		23		15

HOWELL		IOSCO		MARIO	N	OCEOI	LA	PUTNA	М	TYRO	NE
CALLS FOR SERVIC	E	CALLS FOR SET	RVICE	CALLS FOR SI	ERVICE	CALLS FOR S	<u>ERVICE</u>	CALLS FOR S	ERVICE	CALLS FOR S	<u>ERVICE</u>
JANUARY	95	JANUARY	38	JANUARY	79	JANUARY	80	JANUARY	54	JANUARY	121
FEBRUARY	123	FEBRUARY	30	FEBRUARY	81	FEBRUARY	58	FEBRUARY	72	FEBRUARY	1 <b>18</b>
MARCH	86	MARCH	27	MARCH	64	MARCH	67	MARCH	46	MARCH	116
APRIL	80	APRIL	23	APRIL	61	APRIL	71	APRIL	63	APRIL	98
MAY	96	MAY	40	MAY	79	MAY	121	MAY	60	MAY	99
JUNE	137	JUNE	24	JUNE	69	JUNE	103	JUNE	61	JUNE	112
JULY	136	JULY	23	JULY	69	JULY	100	JULY	74	JULY	146
AUGUST	148	AUGUST	24	AUGUST	98	AUGUST	90	AUGUST	63	AUGUST	116
SEPTEMBER	0	SEPTEMBER	0	SEPTEMBER	0	SEPTEMBER	0	SEPTEMBER	0	SEPTEMBER	0
OCTOBER	0	OCTOBER	0	OCTOBER	0	OCTOBER	0	OCTOBER	0	OCTOBER	0
NOVEMBER	0	NOVEMBER.	0	NOVEMBER	0	NOVEMBER	0	NOVEMBER	0	NOVEMBER	0
DECEMBER	0	DECEMBER	0	DECEMBER	0	DECEMBER	0	DECEMBER	0	DECEMBER	0
	901		229		600		690		493		926
TICKETS WRITTEN	E	TICKETS WRIT	<u>ITEN</u>	TICKETS WR	<u>ITTEN</u>	TICKETS WE	<u>NATTEN</u>	TICKETS WE	<u>utten</u>	TICKETS WI	<u>RITTEN</u>
JANUARY	50	JANUARY	12	JANUARY	13	JANUARY	54	JANUARY	8	JANUARY	13
FEBRUARY	61	FEBRUARY	3	FEBRUARY	14	FEBRUARY	31	FEBRUARY	11	FEBRUARY	17
MARCH	22	MARCH	2	MARCH	25	MARCH	15	MARCH	4	MARCH	9
APRIL	9	APRIL	1	APRIL	6	APRIL	3	APRIL	1	APRIL	2
ΜΑΥ	49	MAY	2	МАУ	12	MAY	38	MAY	4	MAY	10
JUNE	23	JUNE	0	JUNE	6	JUNE	18	JUNE	2	JUNE	13
JULY	30	JULY	2	JULY	6	JULY	10	JULY	3	JULY	10
AUGUST	55	AUGUST	5	AUGUST	12	AUGUST	25	AUGUST	3	AUGUST	21
SEPTEMBER	0	SEPTEMBER	0	SEPTEMBER	0	SEPTEMBER	0	SEPTEMBER.	0	SEPTEMBER	0
OCTOBER	0	OCTOBER	0	OCTOBER	0	OCTOBER	0	OCTOBER	0	OCTOBER	0
NOVEMBER	Ð	NOVEMBER	0	NOVEMBER	Û	NOVEMBER	0	NOVEMBER	0	NOVEMBER	0
DECEMBER	0	DECEMBER	0	DECEMBER	0	DECEMBER	0	DECEMBER	0	DECEMBER	0
	299		27		94		194		36		95
<u>ARRESTS</u>		ARRESTS		ARREST	3	ARRES	<u>rs</u>	ARREST	<u>(S</u>	ARRES	rs
JANUARY	13	JANUARY	0	JANUARY	3	JANUARY	7	JANUARY	2	JANUARY	3
FEBRUARY	6	FEBRUARY	3	FEBRUARY	5	FEBRUARY	6	FEBRUARY	4	FEBRUARY	4
MARCH	10	MARCH	1	MARCH	3	MARCH	1	MARCH	3	MARCH	Í.
APRIL	6	APRIL	0	APRIL	5	APRIL	2	APRIL	0	APRIL	1
MAY	5	МАҮ	3	MAY	S	MAY	2	MAY	1	MAY	5
JUNE	5	JUNE	2	JUNE	0	JUNE	4	JUNE	1	JUNE	4
JULY	5	JULY	0	JULY	4	JULY	1	JULY	0	JULY	4
AUGUST	3	AUGUST	0	AUGUST	7	AUGUST	3	AUGUST	2	AUGUST	0
SEPTEMBER	0	SEPTEMBER	0	SEPTEMBER	0	SEPTEMBER	0	SEPTEMBER	0	SEPTEMBER	0
OCTOBER	0	OCTOBER	0	OCTOBER	Û	OCTOBER	0	OCTOBER	0	OCTOBER	0
NOVEMBER	0	NOVEMBER	0	NOVEMBER	0	NOVEMBER	0	NOVEMBER	0	NOVEMBER	0
DECEMBER	0	DECEMBER	0	DECEMBER	0	DECEMBER	0	DECEMBER	0	DECEMBER	0
	53		9		32		26		13		22

• •

# **COMMUNICATION #2**

Fire Service Report - August 31, 2020

						Part Parts		
	CITY OF FE	NTON	FENTO	ON TWP	HARTLANI	D	MONTHLY \$ TOTALS	BILLABLE
	# RUNS	\$1,433.00	# RUNS	\$1,433.00	# RUNS	\$1,433.00		
	# MEDICAL	\$400.00	# MEDICAL	\$400.00	# MEDICAL	\$400.00		
and the second second	#EXCEPTION	\$500.00	#EXCEPTION	\$500.00	#EXCEPTION	\$500.00		
Apr-20		\$10,031	8	\$11,464	10	\$14,330	\$35,825	\$0
May-20	(1) <b>1 Excp</b> 9	\$11,964	(2) 3	\$4,299	10	\$14,330	\$30,593	3 \$4299
Jun-20	(1) 9	\$12,897	7	\$10,031	(1) 5	\$7,165	\$30,093	2 \$2866
Jul-20	(4) <b>1Excp</b> 15	\$20,562	(1) 13	\$18,629	(1) 15	\$21,495	\$60,686	<mark>6 \$8598</mark>
Aug-20	(3) 9	\$12,897	7	\$10,031	(3) 12	\$17,196	\$40,124	6 \$8598
Sep-20							Read And Address	
Oct-20								
Nov-20								
Dec-20								
Jan-21								
Feb-21								
Mar-21								
Ехср						No. of Concession, Name		
MED								
State at 1	1404-014-001-2					<b>国生产型</b> 现例		
YTD TOTALS		\$68,351		\$44,423		\$74,516	\$197,321	\$24,361
YTD RUNS	49		38		37			17
YTD Excp		\$1,000				R Franke La		
YTD MED		N. N. S. C. C. S.						

# HARTLAND OUTSTANDING FIRE RUNS

INCIDENT DATE	INCIDENT #	BALANCE	STATUS
	12.100	<u> </u>	COLLECTIONS
Aug-13	13-499		COLLECTIONS
Sep-16	16-529		COLLECTIONS
Sep-16	16-530	\$1,391.00	
Oct-16	16-581	\$1,391.00	COLLECTIONS
17-Sep	17-660	\$1,405.00	COLLECTIONS
Dec-17	17-814	\$1,405.00	COLLECTIONS
Dec-17	17-869	\$1,405.00	COLLECTIONS
Jan-18	18-056	\$1,405.00	COLLECTIONS
Mar-18	18-189	\$1,405.00	COLLECTIONS
Jun-18	18-370	\$1,419.00	COLLECTIONS
Aug-18	18-598	\$1,419.00	COLLECTIONS
Dec-19	18-817	\$1,419.00	COLLECTIONS
Jun-19	19-366	\$1,419.00	COLLECTIONS
Jul-19	19-513	\$1,419.00	COLLECTIONS
Nov-19	19-840	\$1,419.00	COLLECTIONS
Jan-20	20-035	\$1,419.00	COLLECTIONS
20-Feb	20-142	\$1,419.00	COLLECTIONS
Apr-20	20-0260	\$716.50	INVOICED
Jun-20	20-0362	\$1,433.00	INVOICED
Jun-20	20-0400	\$1,433.00	INVOICED
Jul-20	20-0425	\$1,433.00	INVOICED
Aug-20	20-0533	\$1,433.00	INVOICED
Aug-20	20-0537	\$1,433.00	INVOICED
Aug-20	20-0565	\$1,433.00	preparing

#### **CITY OF FENTON OUTSTANDING FIRE RUNS**

INCIDENT DATE	INCIDENT #	BALANCE	STATUS
Jul-17	306	\$560.00	PAYMENT PLAN
Jan-20	3	\$1,419.00	INVOICED
Feb-20	37	\$709.50	INVOICED
Jun-20	177	\$1,433.00	INVOICED
Jul-20	220	\$1,433.00	INVOICED
Jul-20	224	\$1,433.00	INVOICED
Jul-20	233	\$1,433.00	INVOICED
Jul-20	235	\$1,433.00	INVOICED
Aug-20	283	\$1,433.00	INVOICED
Aug-20	286	\$1,433.00	INVOICED

# FENTON TOWNSHIP OUTSTANDING FIRE RUNS

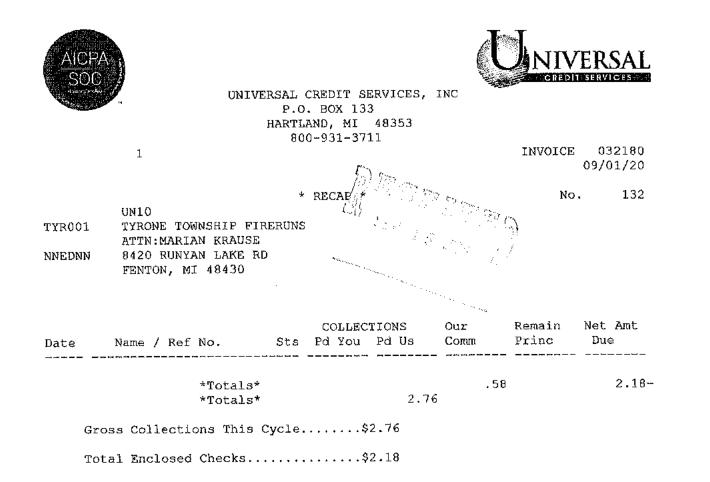
INCIDENT DATE	INCIDENT #	BALANCE	STATUS
Jul-17	17380	\$400.00	COLLECTIONS
Aug-18	18450		COLLECTIONS
Oct-18	18528		COLLECTIONS
Oct-18	18534	\$1,419.00	COLLECTIONS
Dec-18	18628	\$1,419.00	COLLECTIONS
Jun-19	19310	\$709.50	COLLECTIONS
Jun-19	19310	\$709.50	COLLECTIONS
Jul-19	19397	\$1,419.00	COLLECTIONS
Jul-19	19403	\$287.59	COLLECTIONS
Aug-19	19469	\$1,419.00	INVOICED
Nov-19	19608	\$1,419.00	COLLECTIONS
Apr-20	20139	\$133.00	PYMT PLAN
Jul-20	20284	\$1,433.00	INVOICED
			· · · · · · · · · · · · · · · · · · ·
12			

S	)() 	<b>,</b>	បា	NIVERSAL ( P.O	IT SI X 13		INC			WSERVICES
		1					EIV 1520	7 E 20	NVOICE	032179 09/01/20
TYROOI	1			FIRERUNS	-	all and a state of the state of				. 132
NNEDNI	V.	8420 RUI	RIAN KRAN NYAN LAK MI 4843	E RD						
	4	8420 RUI FENTON,	NYAN LAK MI 4843	E RD					Remain Princ	
Date	N  WELI	8420 RUI FENTON, ame / Ro ER, ADAM	NYAN LAK MI 4843 ef No.	E RD O			Comm		Princ	
Date  08/06	N  WELI 1940	8420 RUI FENTON, ame / Ro ER,ADAM	NYAN LAK MI 4843 ef No.	E RD 0 Sts		Pd Us 2.1	Comm		Princ	Due 2.18-

.

Check No. 015758 Enclosed.....\$2.18

.



# **NEW BUSINESS #1**

Quote for office doors and installation.

Commercial Carpentry 10051 E. Highland, #29 PMB 408 Howell, Michigan 48843-6317 Office - 517-546-1570 Office Fax - 517-546-5704 Estimating Fax - 517-552-3984

- TO: Mike Cunningham
- FROM: Bob Harmon
- DATE: September 24, 2020
- PROJECT: Tyrone Township Doors

We propose to furnish and/or install all materials, labor, equipment, and supervision necessary to complete the following scope of work:

#### Door at Archway:

- Archway to be framed, drywalled and taped to accept a 3'0" x 7'0" door and frame.
- Supply and install new frame, door, and hardware as follows:
  - o (1) 3'0" x 7'0" x 4-7/8" Brown Redi-Frame.
  - (1) 3'0" x 7'0" Oak Legacy solid core door.
  - $\circ$  (1) 8" x 30" x 1/4" wire glass with frame.
  - (3) polished brass hinges.
  - (1) polished brass lever handle lockset.

## Exterior Door:

- Remove (1) 3'0" x 6'8" exterior door, frame, and hardware.
- Supply and install (1) 3'0" x 6'8" pre-hung door with brick mould.
- Supply and install (1) combo lever lockset with deadbolt.

Exclusions & Clarifications:

- 1. Exclusions: Painting and vinyl base figured as by others.
- 2. Due to escalating material prices, this proposal is only valid for  $\underline{30}$  days.
- 3. Dumpster provided by others.

## TOTAL BASE BID.....\$ 3,760.00

All material is guaranteed to be as specified, and the above work to be performed in accordance with the drawings and specifications submitted and completed in a workmanlike manner. Any alteration or deviation from the above specifications involving extra costs will be executed only upon written order, and will become an extra charge over and above the estimate.

#### Robert E. Harmon

# **NEW BUSINESS #2**

Holiday office schedule.

#### **Terri Medor**

From:Jennifer EdenSent:Wednesday, September 23, 2020 12:37 PMTo:Terri Medor; Mike Cunningham; Marcella HustedSubject:Holiday Schedule

Please include Holiday Schedule on our next board agenda. Not sure how you write it up but here are the dates

Office Open December 21, 22 & 30

Office Closed December 23, 24, 28, 29 & 31

Reopen Monday January 4<sup>th</sup> 2021.

Thank you Jennifer Eden Treasurer Tyrone Township jeden@tyronetownship.us 810-629-8631 810-629-0047 fax Regular Office Hours Mon.-Thurs. 9 AM – 5 PM

"Life is like running......When you find your inner strength you realize you're capable of much more than you thought"



Notice: This email, including any attachments, is covered by Electronic Communication Privacy Act, 18 U.S.C. 2510-2521, is confidential and may be legally privileged. If you are not the intended recipient, you are hereby notified that any retention, distribution or copying of this communication is strictly prohibited. Please reply to the sender if you have received this message in error and destroy all copies of the original message.

# **NEW BUSINESS #3**

Appointment to the Zoning Board of Appeals (ZBA) as an alternate member.

No documents attached.

# **NEW BUSINESS #4**

Appointments to the Planning Commission.

No documents attached.